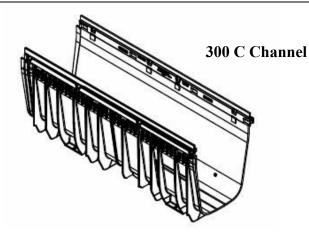


Number 300-C Channel

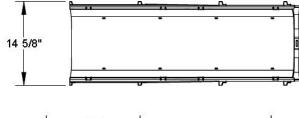
Series

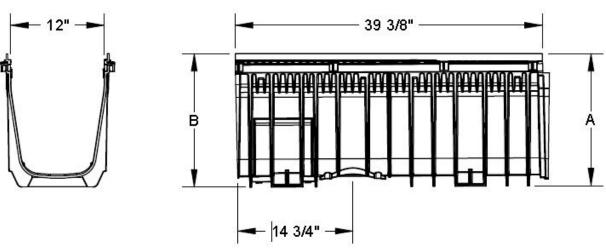
CPS300

Trench Drain Channel
Pro Plus 300



PART NUMBER	DIM. "A"	DIM. "B"	WEIGHT (LBS)
300C	15.6	15.6	24.0
300C01	16.9	17.1	28.6
300C02	17.1	17.3	28.8
300C03	17.3	17.5	29.0
300C04	17.5	17.7	29.1
300C05	17.7	17.9	29.3
300C05N	17.9	17.9	29.4
300C06	17.9	18.1	29.5
300C07	18.1	18.3	29.7
300C08	18.3	18.5	29.9
300C09	18.5	18.7	30.0
300C10	18.7	18.9	30.2
300C11	18.9	19.1	33.3
300C12	19.1	19.3	33.5
300C13	19.3	19.5	33.7
300C14	19.5	19.7	33.8
300C15	19.7	19.9	34.0
300C15N	19.9	19.9	34.1
300C16	19.9	20.1	34.2
300C17	20.1	20.3	34.4
300C18	20.3	20.5	34.6
300C19	20.5	20.7	34.7
300C20	20.7	20.9	34.9





Manufacturer



Specification

MEA 300C SERIES CHANNELS SHALL BE 39.4" LONG WITH 12" INTERNAL WIDTH. CHANNEL SECTIONS SHALL BE MADE OF SMC/GRP (SHEET MOLDING COMPOUND/GLASS REINFORCED POLYESTER) MATERIAL AND AVAILABLE WITH AND WITHOUT SLOPE. CHANNEL SUPPORT BRACKETS CAPABLE OF ACCEPTING RE-BAR, END OUTLETS, BOTTOM OUTLETS, ENDCAPS, AND CORNER/T CONNECTORS SHALL BE AVAILABLE. GRATE OPTIONS FOR LOADING CLASSES A-E WITH PRESSURE OR LOCKING BOLT SECURING DEVICES, SUPPLIED BY TRENCH DRAIN SUPPLY.

DISCLAIMER - The customer and the customer's architects, engineers, consultants, and other professionals are completely responsible for the selection installation and maintenance of any product purchased from Trench Drain Supply and/or its manufacturers. TRENCH DRAIN SUPPLY MAKES NO WARRANTY, EXPRESS OR IMPLIED, AS TO THE SUITABILITY, DESIGN, MERCHANTIBILITY, OR FITNESS OF THE PRODUCT FOR CUSTOMERS APPLICATION. The drawing and information provided remain the property and copyright of the manufacturer listed. The manufacturer reserves the right to modify specification without notice.